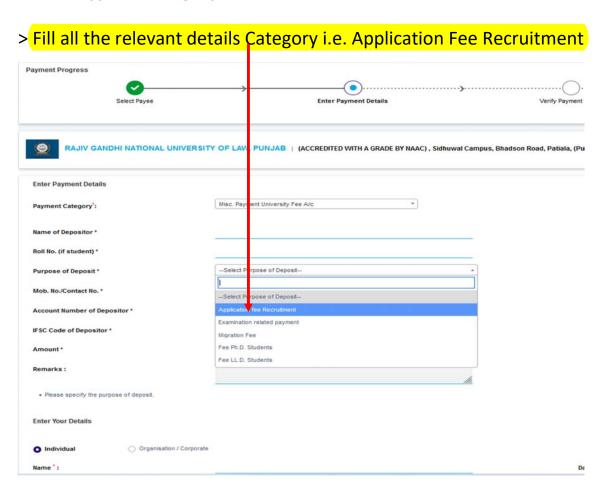
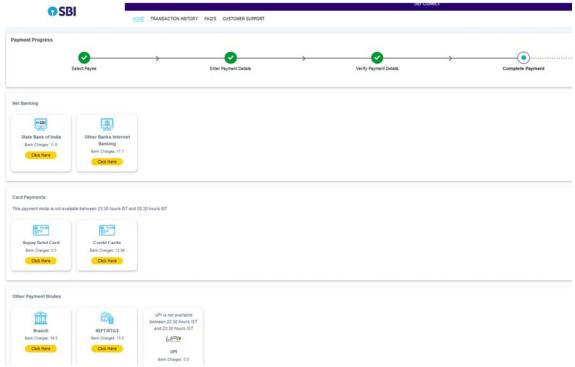


Participants/Students/Applicant are strictly advised to select the correct type of Category fees.

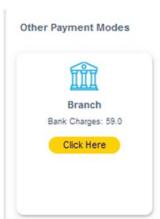


> Press the submit button & there after confirm the details

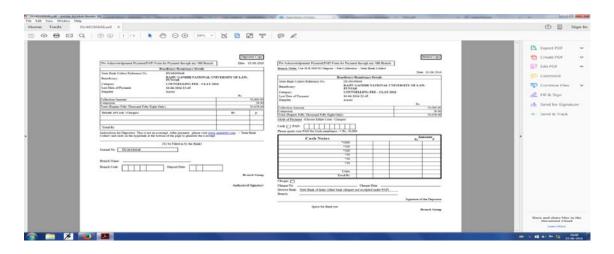
> Select the mode of payment



- > Participants/Students/Applicant SHOULD CORRECTLY SEE THE BANK CHARGES ON DIFFERENT MODES OF PAYMENT advised to use net banking or UPI.
- > After completing the payment e-receipt will be generated which is the participants/student's/applicant copy of payment.
- > Take a printout or save it for your future purpose.
- > If someone doesn't want to pay the amount through net banking or UPI, he or she can then go for SBI BRANCH MODE



After clicking on SBI Branch, a challan for deposit will be generated in pdf format. The candidate is required to take a printout of the challan generated and go to the SBI Branch for depositing the payment.



>> HOPE YOU MAY FIND OUR EFFORT INNOVATIVE & HELPFUL <<